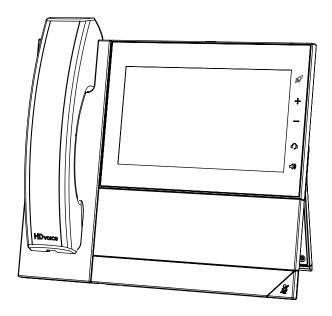
# POLYCOM® CCX 600 BUSINESS MEDIA PHONE Set Up Guide

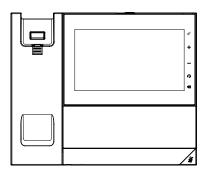


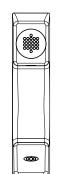


Handset Cord

## **PACKAGE CONTENTS**

With Handset Cradle






Handset

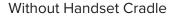
Network Cable

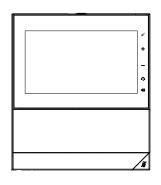






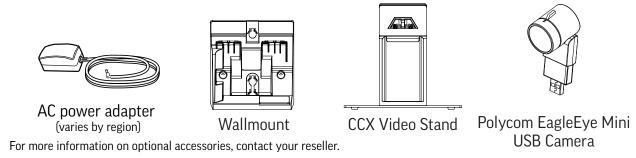
For more information, visit **epb.com/customer-support/business-support** or call **423-648-1500**, option 2



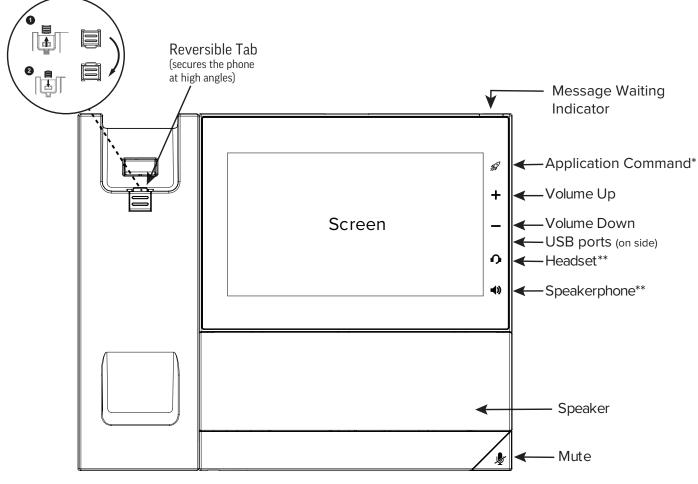




### **OPTIONAL ACCESSORIES**



#### **FEATURES**



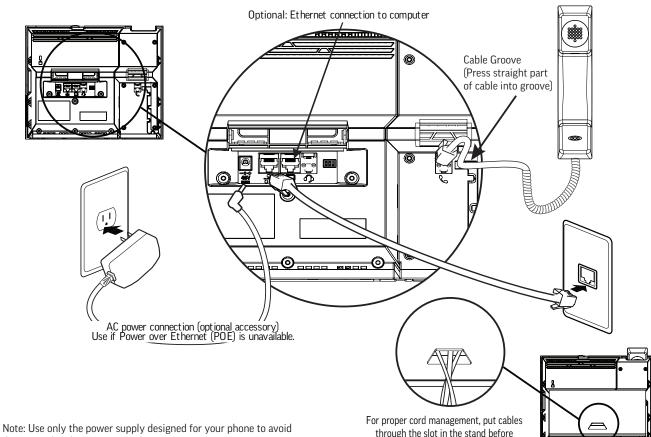
\*Icon displays only when the phone is powered on and the feature is available. Icon may vary  $(\mathbf{O}_{\mathbf{N}} | \mathcal{H})$ .

\*\*Icon displays when the phone is powered on.





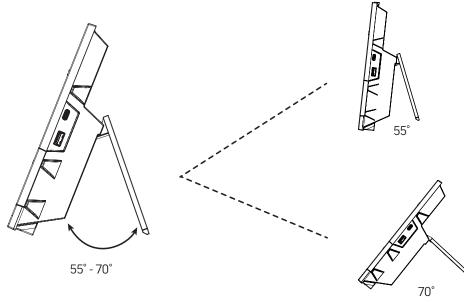
#### **CONNECT CABLES**



damaging the phone.

through the slot in the stand before connecting cables to the phone.

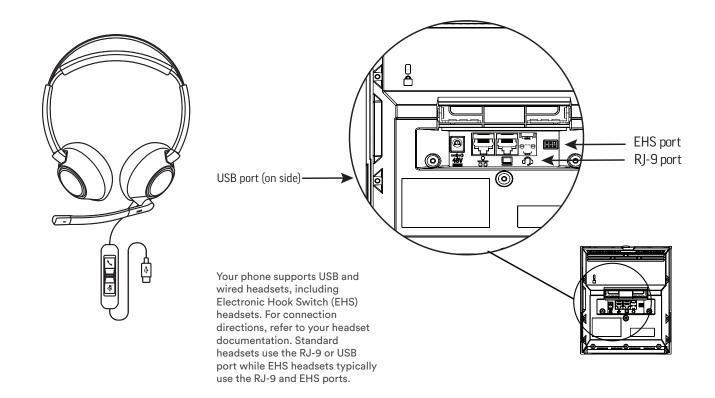




For more information, visit epb.com/customer-support/business-support or call 423-648-1500, option 2



#### **CONNECT OPTIONAL HEADSET**



 $\circledcirc$  2019 Plantronics, Inc. All rights reserved. Poly, the propeller design, and the Poly logo are trademarks of Plantronics, Inc. All other trademarks are the property of their respective owners.

For more information, visit **epb.com/customer-support/business-support** or call **423-648-1500**, option 2

